







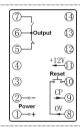
#### Description



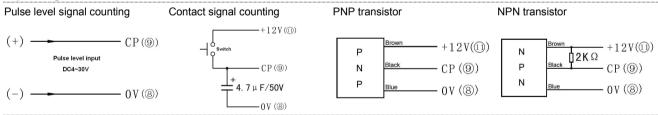
#### Specification

opecification	
Rated Supply Voltage	AC24V, 36V, 110V, 220V, 380V 50/60Hz, DC24V(85% to 110% of rated supply voltage)
Input Modes	Increment, Decrement
Counting Speed	High frequency 30~1000 times/s, Low frequency 30 times/s
Counting range	1~99999
Value coefficient	0.001~9.999
Input Signals	Contact signal(Contact and Limit switch) Pulse level signal(H: DC4~30V, L: 0V~DC2V) Sensor signal(NPN, PNP, Hall)
Output Modes	N, C
External Power Supply	DC12V 30mA(Max.)
Reset	Button switch and connect terminal 8 and 10
Memory Protection	10 years
Mechanical Life	1000000 operations min.
Electrical Life	100000 operations min. (5 A at 250 VAC/30 VDC, resistive load)
Rated Load of the Contact	5A AC220V(Resistive)
Installation	Flush mounting

## Wiring Diagram and Dimension(mm)

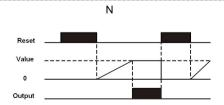


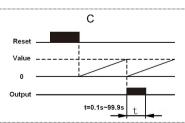
## **Input Signals**



- Note 1: For counter the DC6~36V PNP NO type Photoelectric switch or Proximity switch is preferred.
- Note 2: If the input signal is contact signal, please connect  $4.7\,\mu$  F capacitor between CP signal and 0V.
- Note 3: If the input signal is NPN transistor, please connect 2K Ω resistor between CP signal and 12V.

# **Input/Output Mode Settings**





## Dimension(mm) and Mounting(67.5mm\*67.5mm)

