



# **Description**

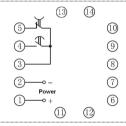
#### HHS6A-4



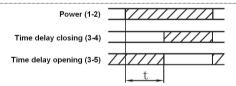
# **Specification**

Model	HH6A-4
Rated Supply Voltage	AC24V, 36V, 110V, 220V, 380V 50Hz, DC48V(Operating voltage fluctuation range: 85% to 110% Ue)
Operating mode	Power on delay descending type
Time range	99.9s, 999s, 99.9m, 999h, 999h
Repetitive error	The range of time delay>1s, Er≤1%, the range of time delay<1s, Dr≤50ms.
Rated Load of the Contact	3A AC220V(Resistive)
Electrical Life	100000 operations min. (3 A at 250VAC/30VDC, resistive load)
Installation	Flush mounting

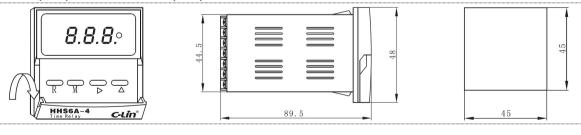
# **Wiring Diagram**



### Operation time sequence



### **Dimension(mm) and Installation(mm)**



# **Application**

